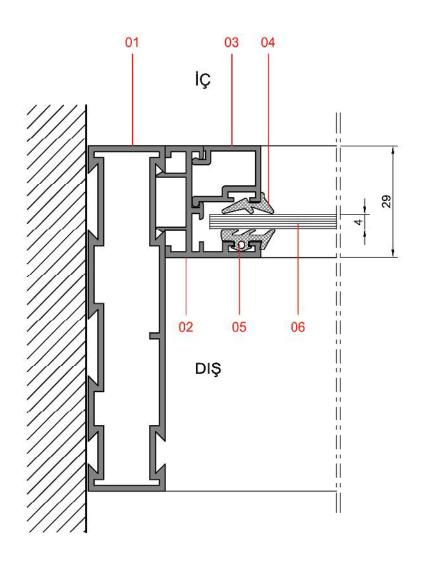
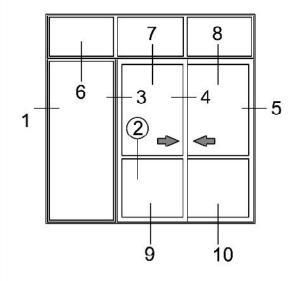


NO	KODU	
01	313.11	
02	313.07	
03	313.08	
04	AKS 313.01	
05	AKS 313.02	4
06	Cam	

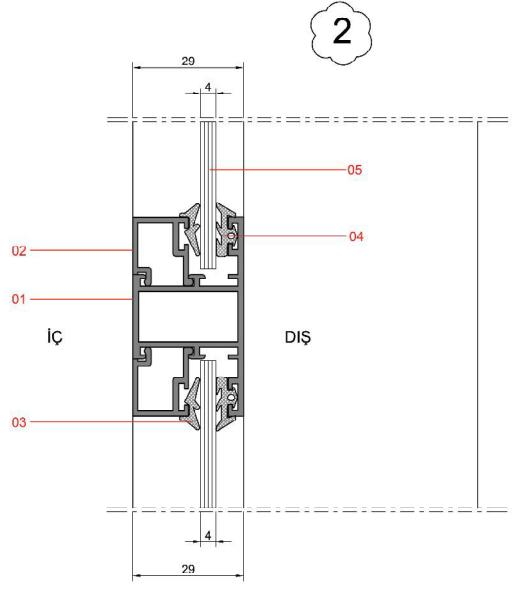




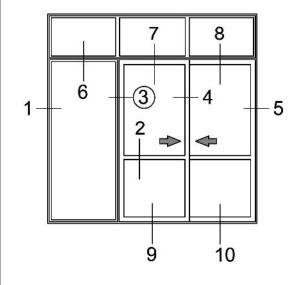




NO	KODU		
01	313.03		
02	313.08		
03	AKS 313.01		
04	AKS 313.02		
05	Cam		

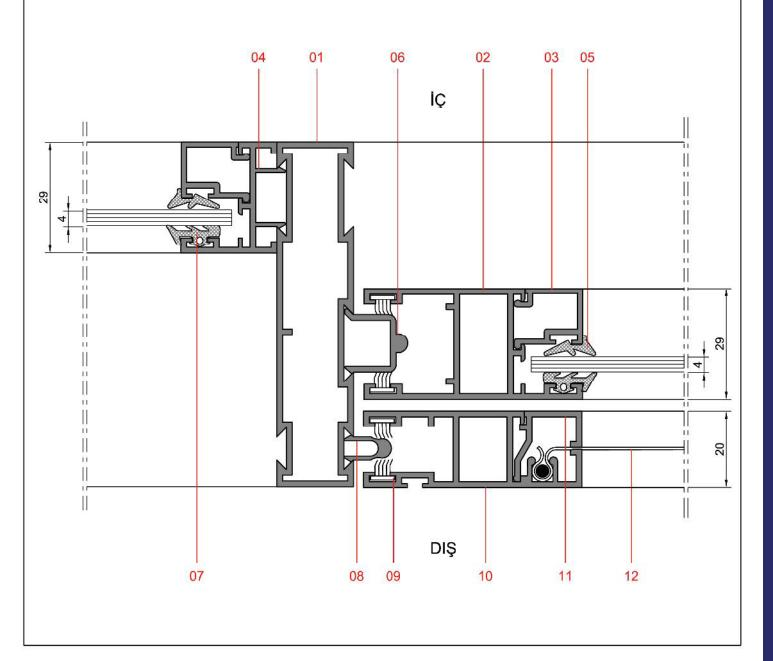






NO	KODU	NO	KODU
01	313.11	07	AKS 313.02
02	313.02	08	313.13
03	313.08	09	Kıl Fitil
04	313.07	10	313.12
05	AKS 313.01	11	313.15
06	313.09	12	Sineklik Tülü

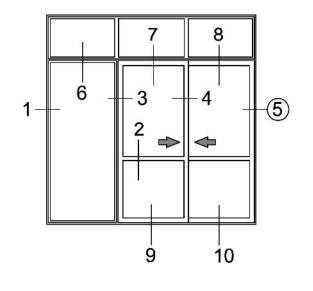






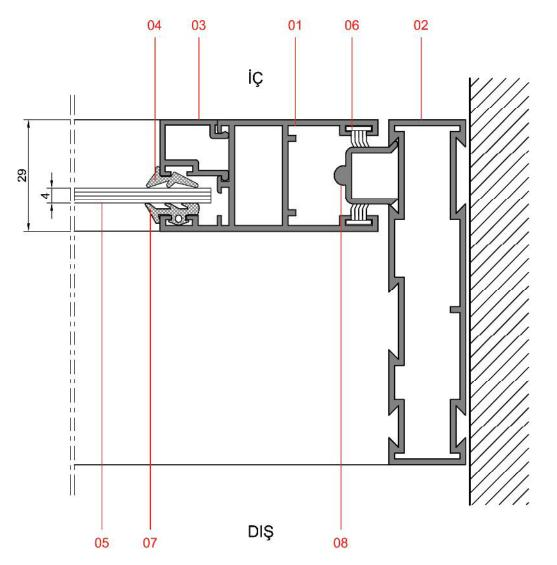
Küçük Tuba Sürme Seri Detayları KODU NO KODU NO 8 01 313.02 07 AKS 313.02 313.12 02 313.04 08 313.15 313.08 09 03 Sineklik Tülü 5 04 AKS 313.01 10 05 Cam Kıl Fitil 06 06 02 01 03 04 05 10 İÇ 口山 295 29 20 20 DIŞ 07 01 08 09 10 AKS 313.02 AKS 313.02 313.02 AKS 313.01 AKS 313.01 313.08 313.08





NO	KODU	NO	KODU
01	313.02	07	AKS 313.02
02	313.11	08	313.09
03	313.08		
04	AKS 313.01		
05	Cam	A - B - B - B - B - B - B - B - B - B -	6
06	Kıl Fitil		

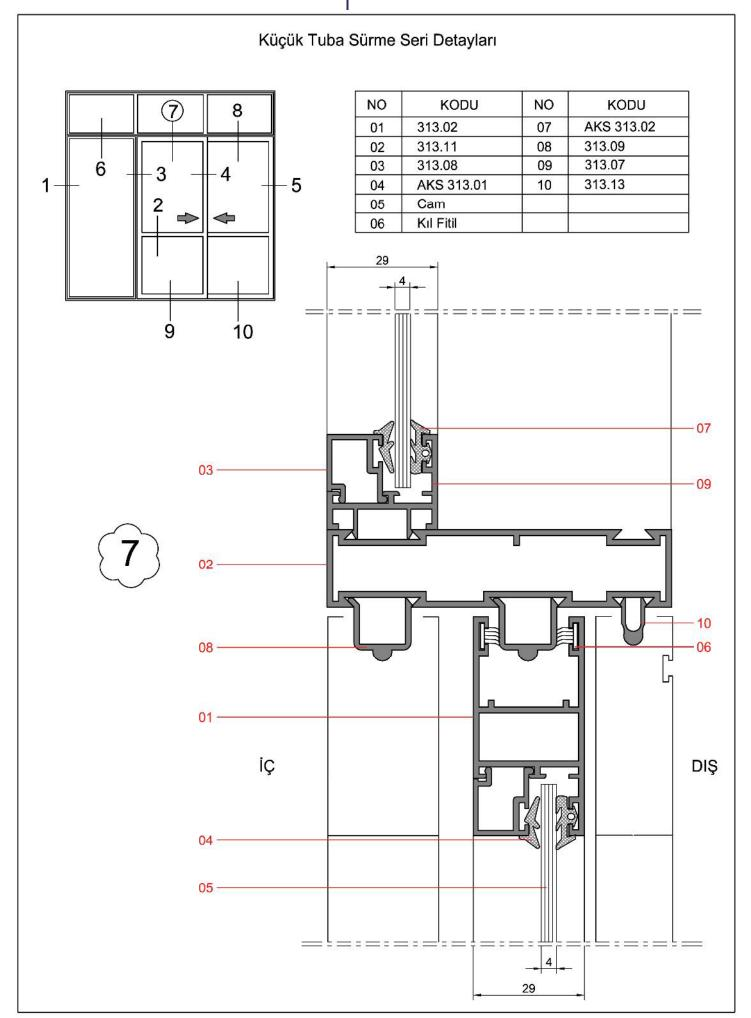




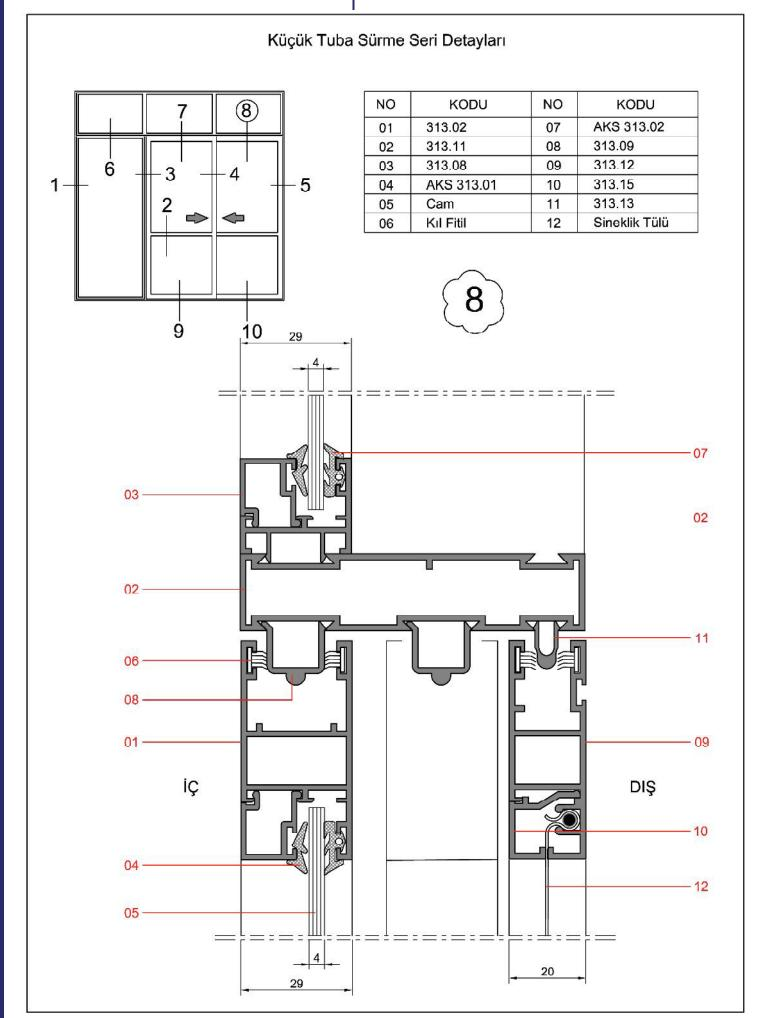


Küçük Tuba Sürme Seri Detayları NO KODU 8 01 313.11 313.07 02 313.08 6 03 - 5 04 AKS 313.01 05 Cam AKS 313.02 06 10 03 -02 01 -İÇ DIŞ -02 03 -05 -|---------------29

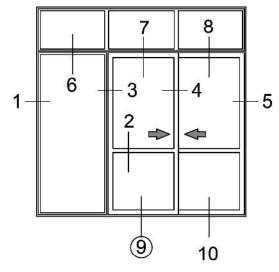






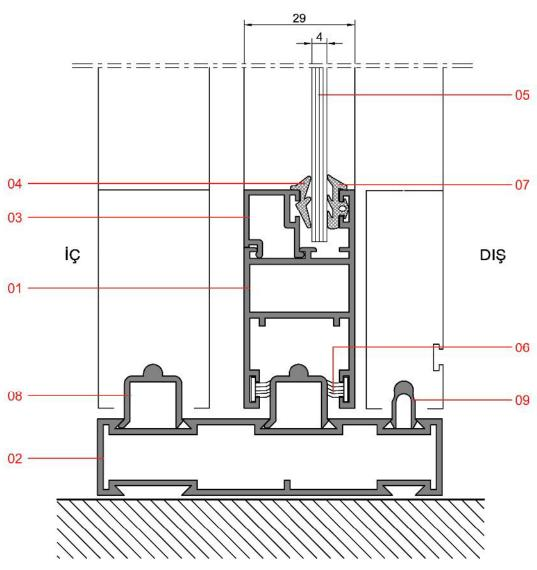




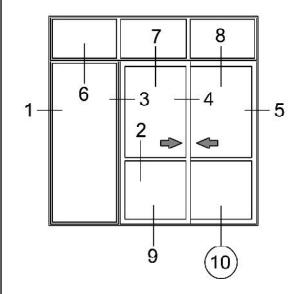


NO	KODU	NO	KODU
01	313.02	07	AKS 313.02
02	313.11	08	313.09
03	313.08	09	313.13
04	AKS 313.01		
05	Cam	3 0 0	** **
06	Kıl Fitil		



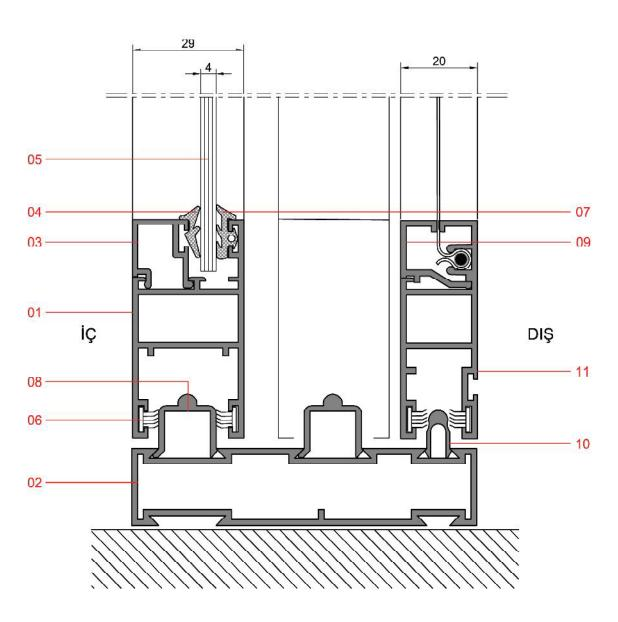




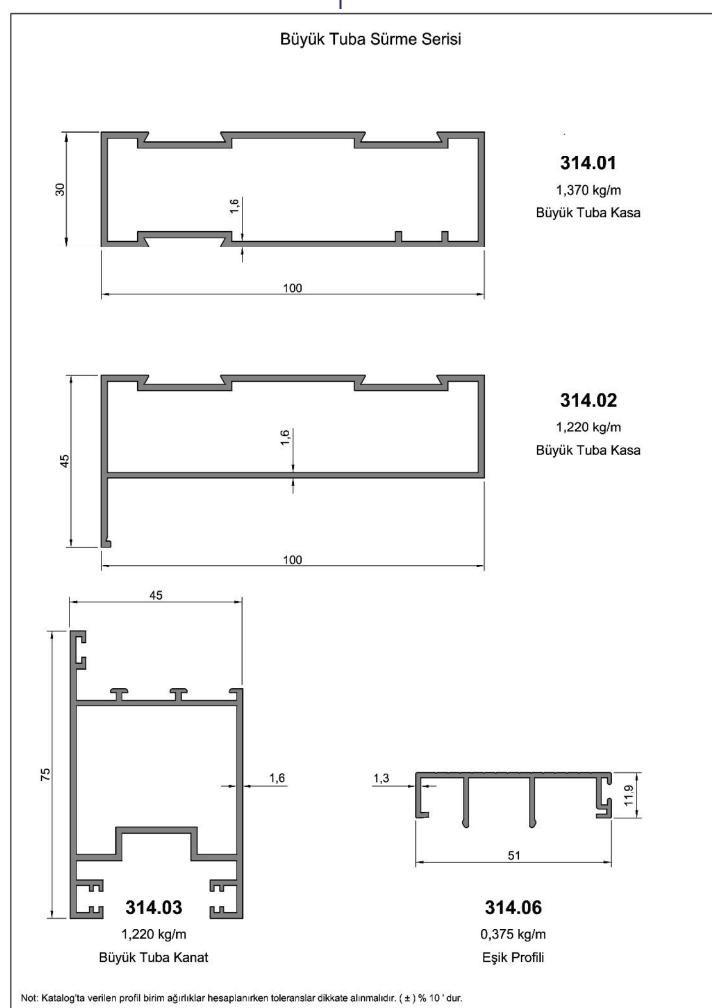


NO	KODU	NO	KODU
01	313.02	07	AKS 313.02
02	313.11	08	313.09
03	313.08	09	313.15
04	AKS 313.01	10	313.13
05	Cam	11	313.12
06	Kıl Fitil	12	



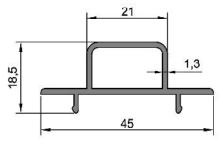






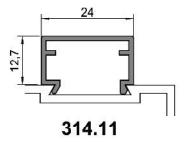


Büyük Tuba Sürme Serisi

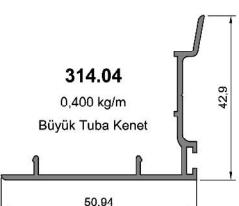


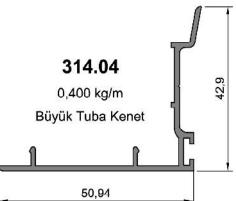
314.10

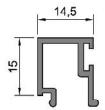
0,350 kg/m Çift Kanat Kapağı



0,205 kg/m Üst Ray



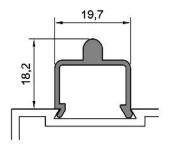




314.13

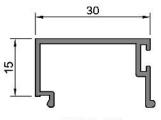
0,240 kg/m

Büyük Tuba İsi Çita



314.09

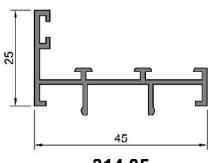
0,230 kg/m Alt Ray



314.08

0,240 kg/m

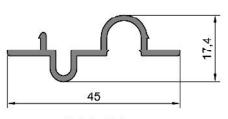
Büyük Tuba Normal Çıta



314.05

0,410 kg/m

Büyük Tuba Tırnak



314.07

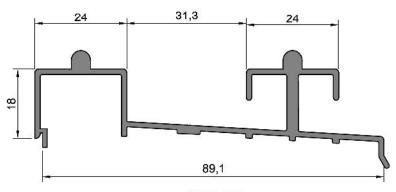
0,300 kg/m

Büyük Tuba S Tırnak

Not: Katalog'ta verilen profil birim ağırlıklar hesaplanırken toleranslar dikkate alınmalıdır. (±) % 10 ' dur.



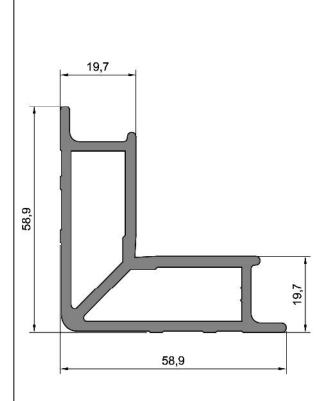
Büyük Tuba Sürme Serisi

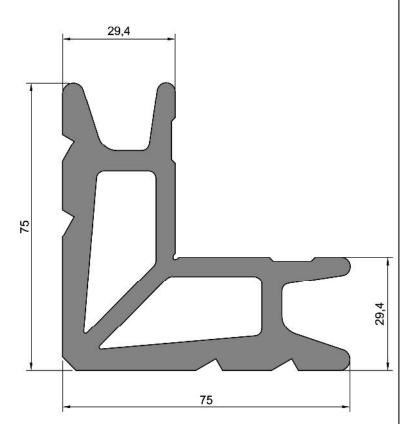


314.12

0,899 kg/m

Büyük Tuba Eğimli Kasa





325.24

1,501 kg/m

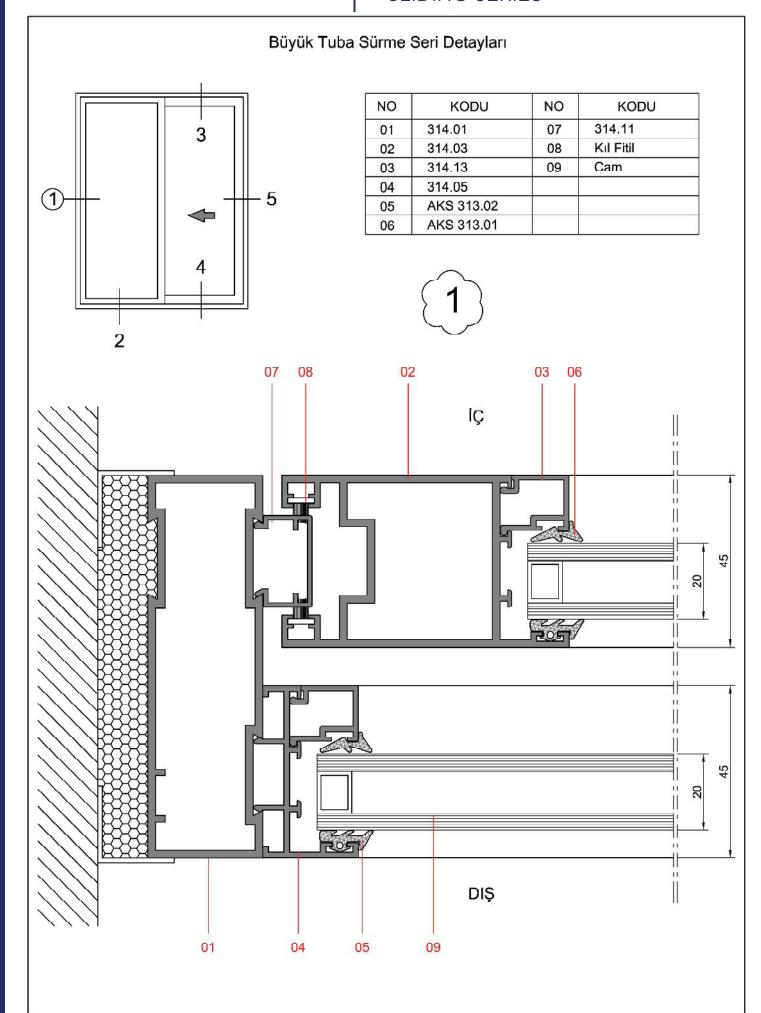
Köşe Takozu

325.25

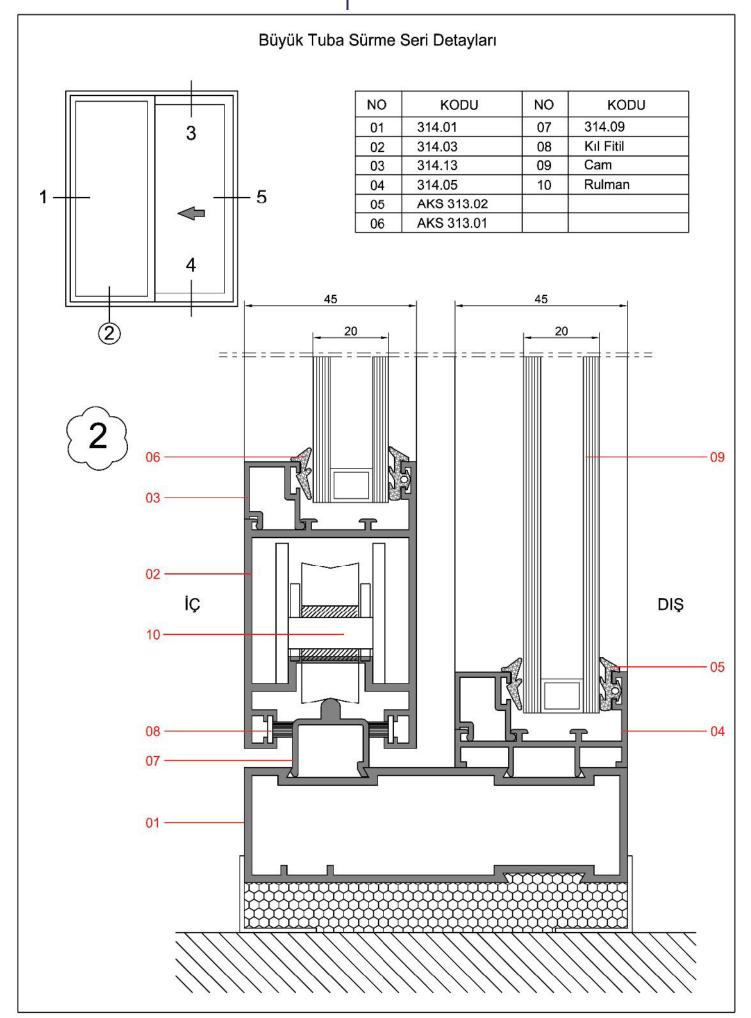
4,800 kg/m

Köşe Takozu





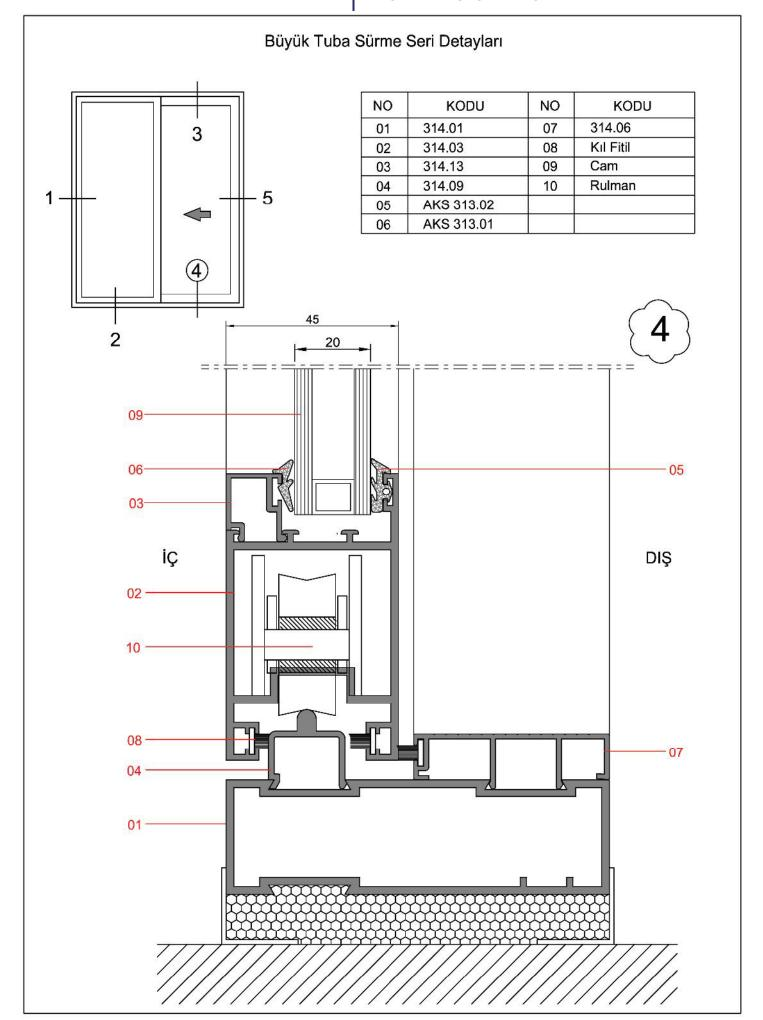




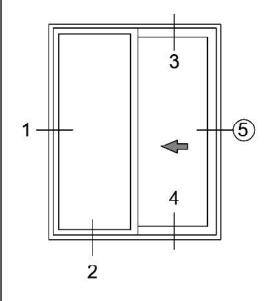


Büyük Tuba Sürme Seri Detayları NO KODU NO KODU 3 01 314.01 07 314.06 314.03 Kıl Fitil 02 08 Cam 03 314.13 09 314.11 04 AKS 313.02 05 AKS 313.01 06 2 01 -04 07 08 02 İÇ DIŞ 03-06 05 09 19,8 45



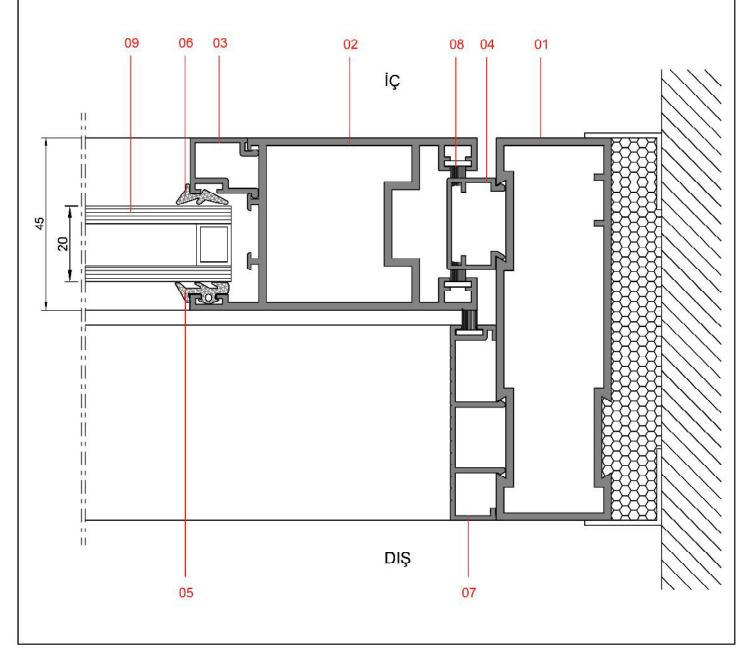




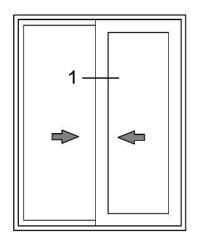


NO	KODU	NO	KODU
01	314.01	07	314.06
02	314.03	08	Kıl Fitil
03	314.13	09	Cam
04	314.11		
05	AKS 313.02		
06	AKS 313.01	į.	









NO	KODU	NO	KODU
01	314.03	07	Kıl Fitil
02	314.04		
03	314.13		
04	Cam		
05	AKS 313.02	3 9 0	
06	AKS 313.01		



